# TOUR COOPERATIVE MEMBERS POR POWER POR ELECTRIC COOPERATIVE MEMBERS POR POWER POWER





"After suffering with extreme foot pain for months, I can finally walk again with no pain. They are truly miracle shoes!" - Carol D.

See more miracle testimonials at gdefy.com

## Enjoy the benefits of exercise without harmful impact on your joints!

- ✓ Renewed Energy
  ✓ Improved Posture
- ✓ Maximum Protection
- ✓ Relieve Pain

#### 60-DAY "TRY DEFY" MONEY-BACK GUARANTEE!

#### MIGHTY WALK \$155 MED/WIDE/X-WIDE AVAILABLE

This product is not intended to treat, cure or prevent any disease.

#### Women



TB9024FUB Blue/Beige TB9024FWI

White/Pink TB9024FLW Black/White

#### Men



TB9024MRW Red/White/Blue

TB9024MUO Blue/Orange

TB9024MGU Gray/Blue

\$30 OFF orders of \$150 or more

Promo Code MQ8EQT2

Expires July 31, 2023

FREE SHIPPING, EXCHANGES & RETURNS

800-429-0039 · www.gdefy.com


Plus Free Corrective Fit Orthotics for plantar fasciitis, stability & support!





## Texas Coop Power

# May 2023



**08** Surf Your Turf

Texas doesn't have the best or the biggest waves, but that's never stopped surfers.

By Jennifer Simonson Photos by Kenny Braun In a Whole New Light

A Rio Grande Valley museum showcases a transcendental collection of century-old art.

By Eileen Mattei Photos by John Faulk Currents
The latest buzz

TCP Talk
Readers respond

Co-op News
Information
plus energy
and safety
tips from your
cooperative

Footnotes in Texas History Redwater Christening By W.F. Strong

TCP Kitchen
Berries
By Megan Myers

Hit the Road
Underwater
Wonderland
By Chet Garner

Focus on Texas
Photo Contest:
Taking Flight

Observations
Crawling With
Trouble
By Shane Torno

ON THE COVER
Surfers arrive at the beach on
South Padre Island.
Photo by Kenny Braun
ABOVE
Te Deum, the Gelman Stained
Glass Museum's largest work,
invites contemplation.

Photo by John Faulk



# A Most Scenic Century

**ADVENTURER PAM LEBLANC**, a frequent *TCP* contributor, appreciates the splendor of Texas' state parks about as much as anybody: "I don't own a ranch or a big chunk of Texas wilderness, but because of our state park system, I feel like part of this big, beautiful state belongs to me."

Thanks to state leaders 100 years ago, Pam and all Texans can escape to 89 state parks, historic sites and natural areas. The State Parks Board was created in May 1923 to begin setting aside land for parks, and in 1963 it merged with another agency to form the Texas Parks and Wildlife Department. Happy trails, y'all.

# May 20 National Be a Millionaire Day

Texas has some 650,000 millionaire households, second only to California.

# Made in a Shade

Viva Magenta—a nuanced crimson that balances warm and cool— is the color of the year. The hue, announced last winter by Pantone Color Institute experts, was inspired by the red dye derived from cochineals. "This color merges the warmth of the natural world with the endless, rich possibilities of the digital space," says Pantone's Elley Chang. Learn more about the tiny insects called cochineals in our 2019 story *The Bugs That Make You See Red.* 



#### Contests and More

ENTER CONTESTS AT TEXASCOOPPOWER.COM



\$500 RECIPE CONTEST

Beans

FOCUS ON TEXAS PHOTOS Night Sky

#### FREDERICKSBURG GETAWAY

Last chance to enter to win a two-night stay in this picturesque Hill Country town full of fine dining and opportunities to explore.

# FINISH THIS SENTENCE

MOM ALWAYS SAID ...

Tell us how you would finish that sentence. Email your short responses to letters@TexasCoopPower.com or comment on our Facebook post. Include your co-op and town.

Here are some of the responses to our March prompt: If I could fly, I would ...

Finally take down all my Christmas lights.

WILLIAM MARTIN SAN BERNARD EC WALLER

Never be stuck in traffic again.

NANCY DABNEY HILCO EC HILLSBORO

Really hope I wasn't afraid of heights anymore.

JUDI RAISH TRI-COUNTY EC GRANBURY

Hope I could land.

KENNETH BRINSON WISE EC PARADISE

Not sit on power lines.

TERRY WOLBRUECK HEART OF TEXAS EC

Visit our website to see more responses.

#### Play It Safe

May is National Electrical Safety Month. It's also when many of us hit the water. Never swim near a boat, marina or launching ramp. Residual current could put anyone in the water at risk of electric shock drowning. "I've learned that success comes in a very prickly package."

-SANDRA BULLOCK



# Ironing Out the Rough Edges

**SOME 1,000 MEN** and even more horses and mules trained in San Antonio 125 years ago in preparation for their participation in the Spanish-American War.

By the end of May 1898, Theodore Roosevelt, above center, and his Rough Riders were on their way to Florida before sailing to Cuba, where the future president led the charge up San Juan Hill.

While in San Antonio, the Rough Riders trained at what is now Riverside Golf Course, near the water hazard on the 16th hole.

#### **TCP TALK**



'Lonesome' in a Library

The Wittliff Collections took us by total surprise. What a gem! This museum within a beautiful campus library offers surprisingly rich, diverse exhibits."

SARA DUNN PEDERNALES EC WIMBERLEY

#### **Allies in Aging**

A Pet Project [March 2023] resonated perfectly. I have an 18-year-old black beauty named Rhiannan. She was my wife's loyal companion until my wife passed away over five years ago and has since become very needy and close to me. She is skin and bones but eats well and fortunately does not appear to be in any distress or pain.

I am 82 myself, so we are dealing with aging together. I hope to outlive her so she won't have to suffer.

Charles L. Glisan Pedernales EC Cedar Park

#### CORRECTION

Though the Bureau of Alcohol, Tobacco, Firearms and Explosives had said in 2016 that the deadly 2013 fertilizer explosion in West was triggered by an intentionally set fire, other experts have since raised doubts about that finding [Rise Up West, April 2023]. We need to honor and appreciate these men who risk their lives every day [First Responders, February 2023].

BETH CHAPMAN VIA FACEBOOK

#### Readers on a Roundup

Kudos to Eric Schlegel for his excellent photography and capturing the voices of the Huebner Bros. Cattle Co. cowhands in this fascinating story [Until the Cows Swim Home, March 2023].

As readers we felt we were moving across the Matagorda and Colorado waters, past the snakes, onto the island and back to the ranch.

Martha Everman Jones Victoria EC Victoria

#### **Dove Doings**

We had a Lonesome Dove party 30 years ago. Everyone had to dress as their favorite character of the miniseries/ book. My husband dressed as Augustus McCrae, and I dressed as the stone-throwing Janey. My mother dressed as Peach and carried a live chicken under her arm.

Susan Mansell Coleman County EC Ballinger



WRITE TO US letters@TexasCoopPower.com

Editor, Texas Co-op Power 1122 Colorado St., 24th Floor Austin, TX 78701

Please include your electric co-op and town. Letters may be edited for clarity and length.

♠ **⑤ ⑤ ⑥ ① ⑥** Texas Co-op Power

#### TEXAS ELECTRIC COOPERATIVES BOARD OF DIRECTORS

Chair Kelly Lankford, San Angelo • Vice Chair Neil Hesse, Muenstei Secretary-Treasurer Avan Irani, Robstown • Board Members Dale Ancell, Lubbock Julie Parsley, Johnson City • Doug Turk, Livingston • Brandon Young, McGregor PRESIDENT/CEO Mike Williams, Austin

#### COMMUNICATIONS & MEMBER SERVICES COMMITTEE

Mike Ables, Bellville • Matt Bentke, Bastrop • Marty Haught, Burleson Gary Miller, Bryan • Zac Perkins, Hooker, Oklahoma • John Ed Shinpaugh, Bonham Rob Walker, Gilmer • Buff Whitten, Eldorado

#### MAGAZINE STAFF

Vice President, Communications & Member Services Martin Bevins Editor Chris Burrows • Associate Editor Tom Widlowski

Production Manager Karen Nejtek • Creative Manager Andy Doughty Advertising Manager Elaine Sproull

Communications Specialist Alex Dal Santo • Print Production Specialist Grace Fultz Food Editor Megan Myers • Digital Media Specialist Caytlyn Phillips

Senior Communications Specialist Jessica Ridge • Senior Designer Jane Sharpe Proofreader Suzanne Featherston

TEXAS CO-OP POWER Volume 79, Number 11 (USPS 540-560), Texas Co-op Power is published monthly by Texas Electric Cooperatives. Periodical postage paid at Austin, TX, and at additiona offices. TEC is the statewide association representing 77 electric cooperatives. Texas Co-op Power's website is TexasCoopPower.com. Call (512) 454-0311 or email editor@TexasCoopPower.com.

SUBSCRIPTIONS Subscription price is \$4.44 per year for individual members of subscribing cooperatives and is paid from equity accruing to the member. If you are not a member of a subscribing cooperative, you can purchase an annual subscription at the nonmember rate of \$7.50. Co-op members: Please notify your co-op of address changes or other subscription requests **POSTMASTER** Send address changes to *Texas Co-op Power* (USPS 540-560), 1122 Colorado St., 24th Floor, Austin, TX 78701. Please enclose label from this copy of *Texas Co-op Power* showing old address and key numbers

**ADVERTISING** Contact Elaine Sproull at (512) 486-6251 or esproull@texas-ec.org for information about purchasing display ad space in *Texas Co-op Power* and/or in our 26 sister publications in other states. Advertisements in *Texas Co-op Power* are paid solicitations. The publisher neither endorses nor guarantees in any manner any product or company included in this publication. COPYRIGHT All content © 2023 Texas Electric Cooperatives Inc. All rights reserved. Reproduction of this issue or any portion of it is expressly prohibited without written permission. Willie Wiredhand © 2023 National Rural Electric Cooperative Association.







# SACRED STONE OF THE SOUTHWEST IS ON THE BRINK OF EXTINCTION

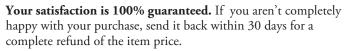


Centuries ago, Persians, Tibetans and Mayans considered turquoise a gemstone of the heavens, believing the striking blue stones were sacred pieces of sky. Today, the rarest and most valuable turquoise is found in the American Southwest— but the future of the blue beauty is unclear.

On a recent trip to Tucson, we spoke with fourth generation turquoise traders who explained that less than five percent of turquoise mined worldwide can be set into jewelry and only about twenty mines in the Southwest supply gem-quality turquoise. Once a thriving industry, many Southwest mines have run dry and are now closed.

We found a limited supply of turquoise from Arizona and purchased it for our *Sedona Turquoise Collection*. Inspired by the work of those ancient craftsmen and designed to showcase the exceptional blue stone, each stabilized vibrant cabochon features a unique, one-of-a-kind matrix surrounded in Bali metalwork. You could drop over \$1,200 on a turquoise pendant, or you could secure 26 carats of genuine Arizona turquoise for **just \$99**.

Rating of A+



The supply of Arizona turquoise is limited, don't miss your chance to own the Southwest's brilliant blue treasure. Call today!

#### Jewelry Specifications:

• Arizona turquoise • Silver-finished settings

#### **Sedona Turquoise Collection**

A. Pendant (26 cts) \$299 \* \$99 +s&p **Save** \$200

B. 18" Bali Naga woven sterling silver chain \$149 +s&p

C. 1½" Earrings (10 ctw) \$99 +s&p **Save \$200** 

Complete Set\*\* \$747\* \$249 +s&p Save \$498

\*\*Complete set includes pendant, chain and earrings.

Call now and mention the offer code to receive your collection.

#### 1-800-333-2045

Offer Code STC801-09

You must use the offer code to get our special price.

Stauer® 14101 Southcross Drive W., Ste 155, Dept. STC801-09, Burnsville, Minnesota 55337 www.stauer.com



<sup>\*</sup>Special price only for customers using the offer code versus the price on Stauer.com without your offer code.



# Texas doesn't have the best or the biggest waves,

# but that's never stopped surfers

URING THE HOT SUMMER months, thunderstorms develop in Central Africa each afternoon like clockwork. If the monsoon is at least partially active, a disturbance can intensify over North Africa as it marches west before being thrust out over the Atlantic Ocean near Cape Verde. Sometimes storms peter out right there, but if the ocean is warm and the conditions are right, a storm can continue its trek across the Atlantic, picking up power along the way until it reaches the Gulf of Mexico.

That's when a small but mighty group of Texas surf enthusiasts break out their boards.

Hurricanes bring world-class waves to the sluggish waters of the Texas Gulf Coast—waves that area surfers sometimes wait years for. When a storm begins tracking on the radar and swell reports look promising, pent-up surfers call out sick, miss family obligations and put plans on hold to head to the nearest beach.

"Most people are driving away from the ocean during hurricanes, but Texas surfers are driving towards it," says William "Boog" Cram, owner of Ohana Surf & Skate in Galveston.

The existence of a passionate surfing community in Texas might come as a surprise to many—even those who grew up here. But surfing culture in Texas dates back to the 1960s, when the surf craze perpetrated by the Beach Boys, the documentary *The Endless Summer* and Gidget movies swept the nation. Much more recently, a renewed interest in the sport began when the pandemic pushed more people to embrace outdoor activities. Landlocked Texans wanting to escape city lockdowns headed to the beach, rented surfboards and tried their hand at a sport many people don't realize exists here.

"Usually when you tell people that you surf in Texas, the immediate response is: 'There is surf in Texas?' " says Frank Floyd, longtime surfer and owner of Wind & Wave Watersports in Corpus Christi. That question is often followed up with a curiosity of what it's like to surf in Texas.

Are Texas waves large? No.

Do they have power behind them? Also no.

But can one surf in crystal clear water so beautiful that they forget about the waves? Absolutely not.

OPPOSITE FROM TOP Rachel Gore takes on a wave at Isla Blanca Park on South Padre Island. A classic woody, the most iconic of surfmobiles.

Surfing in Texas is not for the faint of heart. The state's 367 miles of coastline have a reputation for producing small, choppy, inconsistent surf in water with a less-than-ideal hue, and the Texans who surf here accept that. There's no false bravado that even the waves are bigger in Texas. What there is among surfers is an unwavering appreciation for the waves in their backyard.

"Texans are extremely enthusiastic about surfing in Texas. We have an amazing culture here," Brad Lomax says. "To be a surfer in Texas you need to be an optimist with low standards." A good sense of humor helps, too. Lomax has sold T-shirts that read, "Texas Waves: Slow, mushy and hard to catch" and "Texas Surfing: It is better than it looks."

Lomax has been surfing the waters of the Coastal Bend since the mid-1960s. Originally from San Antonio, he spent his teenage summers selling T-shirts on the beach in Port Aransas just to live near the ocean. The surfer teen grew into a businessman who never left. After the success of his first Corpus Christi restaurant in 1983, Lomax opened the Executive Surf Club in 1990.

"My friends and I all had jobs, but we also surfed as much as we could, so we called ourselves the Executive Surf Club," he says. "I wanted to open a place with a vibe where everyone could come together—guys from the refinery, old ladies, surfers, everyone—and unwind after a long day of work."

There's no missing the surf vibe when walking into the brick building originally built in the 1800s. Surfboards line the walls, hang over the bar and are used as tables.

Fifteen years after opening the Executive Surf Club, Lomax along with a good friend, surfing legend Pat McGee, opened the Texas Surf Museum next door. Before it closed in September, the institution told the story of the evolution of Texas surfing with photos, vintage memorabilia, newspaper clippings, short videos and more than 30 legendary surfboards.

Galveston also draws surfers despite its similarly lessthan-stellar waves. The continental shelf along the barrier island is long and shallow, creating small swells. The wimpy waves are welcoming for newcomers to the sport. Every summer, children in surf camps can be seen on the beach practicing pop-ups and in the water riding waves with a face full of concentration, arms up, hands pointed

# Where To HANG 10 in Texas

- **1** Surfside Beach Just south of Galveston, in Brazoria County, you'll find a variety of waves, including big swells, for a range of skill levels.
- **2** Matagorda Peninsula Specifically, where the Colorado River empties into the Gulf. The strong waves there, thanks to the area's deep ocean floor, are best for experienced surfers.
- **3** Port Mansfield Jetty The cut that separates North and South Padre islands is incredibly isolated but has arguably the best waves in the state—for seasoned surfers.
- **4** South Padre Island Jetties The gentle beach-break waves here, where the continental shelf drops off dramatically, are great for long-boarding—from beginners to pros.
- 5 Boca Chica Beach Just a little farther south, Boca Chica is known for occasionally producing barreling waves when the swells are strong. With sometimes serious undertow, this beach is for the best of the best.





toward the shore—just like they're taught. The shallow water, relatively flat sandy bottom and lack of rocks make area beaches a great place to learn.

"If you can surf here, you can surf anywhere," Cram says from his surf shop in Galveston. "When you can master the wave here, you can take those skills to any waves around the world."

Cram started surfing in Galveston in the early 1970s after inheriting a hand-me-down surfboard from a friend's older brother. He and a friend would ride bikes 1 mile to the 47th Street break, between them holding the 9-foot board weighing close to 40 pounds. He has been surfing and skateboarding the island ever since. In 2005, Cram opened his brightly colored, Hawaii-style surf and skate shop across from one of Galveston's most popular surf spots—



the Pleasure Pier. His team teaches surfers to catch a wave even in the worst conditions.

While the beaches near Galveston are perfect for newbie surfers, as one travels south along the coast, the waves become bigger and more powerful. This is because the shallow continental shelf of the Gulf gradually deepens near the southern point of South Padre Island.

Beaches with the best waves, like Port Mansfield Jetty, are often in secluded areas requiring four-wheel-drive vehicles. Because of that, most surfers stick to their local beaches for an afternoon surf session. Weather patterns can change quickly and never last long. When the perfect conditions don't arrive, surfers make do.

"Texas gets some great quality surfers because we have to make something out of nothing," Floyd says. When traveling, Texas surfers tend to have the most fun of anyone in the water, Floyd says. They appreciate waves that other surfers might take for granted, knowing that they're probably better than the waves at home. Unless, of course, a hurricane is on its way.

"We have to work at getting good in Texas," he says. "Then we can go anywhere." ■

CLOCKWISE FROM OPPOSITE PAGE Catching a wave off Port Aransas. Aarin Hartwell, with baby Brixton, is founder of SPI Sessions, a surf and water sports shop on South Padre Island. Brad Lomax has been surfing the waters of the Coastal Bend since the mid-1960s. A board, a bike and, down the road, a beach. Henry Fry's surfboards were some of the first made in Texas, in the 1960s.

# IN A WHOLE NEW LIGHT




ABOVE The museum boasts eight Tiffany stained-glass windows depicting the Beatitudes, or blessings, including Blessed Are the Merciful. OPPOSITE A navelike passage illuminates works from now-closed churches.



I PULL OPEN THE DOOR of the Gelman Stained Glass Museum and step inside a kaleidoscope. More than 150 stained-glass windows and their reflections in the highly polished red granite floor immerse me in light, color and space. Then my eyes and brain begin to separate the profusion of shapes and colors into windows of religious scenes ranging from 10 to 25 feet tall, illuminated by what seems to be heavenly light.

Inside a gray stone building just off the highway in the heart of San Juan, in the Rio Grande Valley, the narrow, cross-shaped space is cool and dim. Most of the stained-glass windows in the museum, which opened in November 2021, originally graced now-closed East Coast churches, where they had been dedicated as memorials to departed loved ones. In their safe, new climate-controlled home, the complex LED arrays that backlight all the windows provide



a steady, otherworldly glow that compensates for variations in the thickness of the glass and paint amid the absence of natural light.

About 30 years ago, an auction catalog prompted Lawrence Gelman, an Edinburg anesthesiologist, to go to Atlanta, Georgia, to view a stained-glass window as it was being repaired. He later phoned in his winning auction bid and purchased the 4-by-7-foot landscape. "There's something about the vividness of colors when light passes through stained glass," Gelman says.

Captivated by the art, Gelman delved into the history and mastery involved, collecting more and more stained-glass windows until he had enough to fill a museum, which he chose to locate in San Juan, near the Basilica of Our Lady of San Juan del Valle. That shrine annually receives more than 1 million

visitors, an audience primed to appreciate Gelman's collection.

"Dr. Gelman wanted to replicate a sacred, transcendental experience," says Miriam Cepeda, the museum's director.

He has succeeded, no question.

Created between 1880 and 1910 by 12 master glasswork artists and studios of the art nouveau era, the works comprise the largest American museum collection of stained-glass windows. And with 71 Louis Comfort Tiffany windows, the Gelman has the largest collection of Tiffany glass windows in the U.S. Other noted glass artists represented here include John La Farge, Mary Elizabeth Tillinghast and those at J&R Lamb Studios—the oldest continuously operating glass studio in the nation, dating to 1857.

Cepeda gives me a quick explanation of stained glass. Traditionally, stained glass was actually painted glass.



# WITH 71 LOUIS COMFORT TIFFANY WINDOWS, THE GELMAN HAS THE LARGEST COLLECTION OF TIFFANY GLASS WINDOWS IN THE U.S.

The glass panels are supported and joined by flexible channels of lead called cames—and, in some cases, by copper foil. Tiffany Studios popularized the use of opalescent glass and layered glass to achieve shimmering, flowing colors for landscapes. Looking closely, I notice that even the faces and hands of Christ, the apostles and other religious figures have been painted onto the glass.

**MANY OF THE WINDOWS** represent biblical scenes, such as the Nativity, flight into Egypt, Good Shepherd, and Madonna and child, as interpreted by the artists. But La Farge's works here mostly portray medieval scenes.

The vivid jewel tones of Franz Mayer's stained-glass windows contrast with the luminous blues and greens of Tiffany Studios' masterpieces, such as the *Te Deum*. The museum is just one glorious work of art after another.

An eye-catching group of eight Tiffany windows portrays angels as stern warriors and loving guardians presenting the Beatitudes—sayings attributed to Jesus. These windows adorned a private mausoleum, out of the public eye for 108 years, until Gelman put them on display.

Similar memorial inscriptions evoke a bygone time, such as "To the Glory of God and in Loving Memory of Charles Chamberlain Gay 1835–1913." One narrow window honors the memory of three women who died in the wreck of a ship called the Paul Jones in January 1899 in the Gulf of Mexico.

The small but magnificent north chapel shimmers with windows rich in pastels. In the south chapel, a large pipe organ and an electronic organ, backed by superb sound systems, enhance the sensory feast. The museum hosts orchestral and chamber music concerts and has been the setting for weddings, workshops and secular celebrations.

The museum chose not to add interpretive displays to the windows, instead providing guests a compact map with QR codes that, with a click of your phone camera, link to indepth descriptions of the windows, their artists and their techniques. The map also identifies the marble altars, statues and mosaics throughout the building.

La Casa del Vitral, an art studio in Edinburg, took on the restoration of the century-old windows and installed the glass art in the museum. They also made replicas of several windows held in other museums.

Admission to the Gelman Museum is by appointment only, made through its website, gelmanmuseum.org.

Once visitors are inside, benches invite sitting and contemplating. Subtle light washes over me while I listen to recorded voices raised in Gregorian chant. Peace and beauty.

The Good Shepherd, baptism of Jesus and flight into Egypt are among the biblical stories portrayed in stained glass framed by red oak paneling.





OR ASK ABOUT OUR INTEREST FREE

INSTALLATION & LABOR' FINANCING FROM 18 TO 24 MONTHS.

UPGRADE YOUR OUTDATED BATHROOM IN AS LITTLE AS A DAY

PLUS RECEIVE A \$250 GAS CARD WITH PURCHASE

# ZINTEX

CALL NOW 800.364.2498

Master Plumber • Mark Williams • License # 37134

- Bathtub Replacement
- Shower Replacement
- Tub to Shower Conversion
- Walk-in Tub/Accessibility Solutions











Locally owned and Family Operated for over 20 Years. Born, Bred & Based in Texas.

MILITARY DISCOUNT SENIOR DISCOUNT FIRST RESPONDERS DISCOUNT HEALTHCARE WORKER DISCOUNT

\*Valid only for new product replacement customers who purchase products and have them installed through Zintex Remodeling. Not valid with any other offer or promotion. Repairs to existing products including parts and service excluded. Prior sales excluded. Other restrictions may apply. See local exclusive dealer for details. Free Installation - Labor is equal to 12% off the entire project. ^Subject to credit approval. Fixed APR of 0.00% for 24 months. Payment example assumes \$10,000 your purchase window expiration date with 24 amortized payments of \$416.67. ~ \$250 Shell gift card with purchase paperwork verification. ©2023 Zintex Remodelling. Expires 6/30/2023.



# How To Rock a Walking Stick



#### An essential part of a gentleman's wardrobe

In the 17th century, the walking stick overtook the sword as an essential part of a gentleman's wardrobe. Though it was primarily used as a decorative accessory, it could also function as a weapon if necessary. For men of the era, these walking sticks were a statement piece, and a way to communicate their wealth and refinement.

## 18 CARATS OF ENHANCED TURQUOISE INLAY

Today, walking sticks still represent status and prosperity — a way to show off your deep pockets without being too flashy. In that vein, we present the Santa Fe Walking Stick. Made of eucalyptus wood painted a glossy black with an antiqued silverfinished sculpted handle, what gives this piece of finery a distinctive edge is an 18-carat turquoise inlay that's been enhanced to bring out its best blues. Don't be bashful about your affluence. See why the Santa Fe Walking Stick is the embodiment of sophisticated elegance for the modern gentleman.

Don't delay: Our must-have Santa Fe Walking Stick was one of our best-selling items this past year. Because of this, we can only offer 723 walking sticks at this price with this ad! See why Stauer is becoming one of America's fastest-growing sellers of walking sticks today!

#### Praise for Stauer Walking Sticks

"I recommend it without reservation and commend Stauer for offering quality at a fair price." — Steven, Arlington, VA

"Dignified, well crafted and an extremely comfortable fit in your hand. Just MAGNIFICENT! Makes me feel years younger!" — Chas, Placida, FL

\*\*\*\*

#### **Specifications:**

- 18 carats of enhanced turquoise. Antiqued silver-finished and sculpted brass handle. Eucalyptus wood. Rubber tip
- Supports up to 250 pounds

#### Santa Fe Walking Stick

36" Santa Fe Walking Stick \$159 \$79\* + S&P Save \$80 40" Santa Fe Walking Stick \$179 \$89\* + S&P Save \$90 \*Special price only for customers using the offer code.

#### 1-800-333-2045

Your Insider Offer Code: FWS143-01



Stauer, 14101 Southcross Drive W., Ste 155, Dept. FWS143-01, Burnsville, MN 55337 www.stauer.com



#### Call or scan the code to book your FREE Window & Door Diagnosis



512-298-1858

San Antonio 210-961-9990

West Texas 432-257-3640 Dallas/Fort Worth 469-606-5229

TopWindowSolution.com



Subject to availability, on a total purchase of 3 or more. 25% discount valid during first appointment only. To qualify for discount offer, initial contact for an appointment must be made and documented on or before 5/31/23 with the purchase then occurring on or before 6/10/23. No payments and deferred interest for 12 months available from third-party lenders to well qualified buyers on approved credit only. No Finance Charges will be assessed if promo balance is paid in full in 12 months. Products are marketed, sold and installed (but not manufactured) by Renewal by Andersen retailers, which are independently owned and operated under Central Texas Windows & Doors LLC, d/b/a Renewal by Andersen of Austin and San Antonio. North Texas Windows & Doors LLC, d/b/a Renewal by Andersen of Dallas/Fort Worth and West Texas. See complete information and entity identification at www.rbaguidelines.com. ©2023 Andersen Corporation. ©2023 Lead Surge LLC. All rights reserved.




MESSAGE FROM GENERAL MANAGER

**LESLEY** 

#### Prioritize Safety Year-Round

AT CECA, we recognize Electrical Safety Month every May, but we also know the importance of practicing safety year-round. We recognize that everyone—from our co-op crews to you—has a part to play in prioritizing safety.

Thousands of people across the U.S. are critically injured or electrocuted as a result of electrical fires and accidents in their own homes, according to Electrical Safety Foundation International. Many of these accidents are preventable. Electricity is a necessity that powers our daily lives, but we know



firsthand how dangerous electricity can be because we work with it every day.

To me, safety is much more than a habit. It's a way of life.

As the manager of your cooperative, it's my responsibility to keep our employees safe, but we also want to help keep you and all members of our community safe. That's why you'll see CECA hosting safety demonstrations at community events and in schools throughout the year, to demonstrate the dangers of electricity.

We discuss emergency scenarios, such as what to

do in a car accident involving a utility pole or downed power lines. We caution students on the dangers of padmount transformers and overloading household circuits with too many electronic devices.

Here are a few practical electrical safety tips.

**Replace frayed wires.** Power cords can become damaged or frayed from age, heavy use or excessive current flow. If cords become frayed or cut, replace them before they cause a shock or fire.

**Avoid overloading circuits.** Circuits can only cope with a certain amount of electricity. An over-

load happens when you draw more electricity than a circuit can safely handle—by having too many devices running on one circuit. If a fuse blows or a circuit breaker is tripped, don't just replace or reset it. Find out what caused the circuit to overload and correct the problem.

Label circuit breakers to understand the circuits in your home. Contact a qualified electrician if your home is more than 40 years old and you need to install multiple large appliances that use a lot of electricity.

Use extension cords properly.

Never plug an extension cord into another extension cord, and don't exceed the wattage of the cord. Doing so risks overloading the cord and creating a fire hazard. Extension cords should be used as temporary solutions, not permanent fixes.

Make sure you have ground-fault circuit interrupters installed and that they're working properly. Many older houses were built prior to advanced electrical codes. GFCIs are

especially important in parts of the home near water—in the kitchen and bathrooms and in laundry areas.

Our top priority is providing an uninterrupted energy supply 24/7, 365 days a year. But equally important is keeping our community safe around electricity.



#### This Mother's Day, Clean the House

**THIS MOTHER'S DAY**, give Mom and the whole family a gift that everyone can appreciate: a clean house.

Don't stop at wiping down the surfaces and running the vacuum cleaner. Clean even those hard-to-reach places. Look up and look underneath, and you'll find plenty of built-up dirt, dust and grime.

Take your mop and sponges to these neglected areas of the home:
Ceiling fan blades. The dust up there is probably thick enough to write

your name with your finger. Vacuum the blades with a brush attachment on an extended arm. But don't use water—fans are electric.

**Cabinet tops.** Nobody sees the tops of cabinets or the surface of the highest shelves, so nobody remembers to clean them. Stand on a stool or stepladder and peer downward. You'll see plenty of dust.

**Molding.** Chair rails typically get dusted because they're at a height that makes them easy to see. But the molding around the top of the walls or over the doorways collects dust that rarely gets removed. Stand on a stepladder and vacuum or dust them off. The whole family will appreciate this tidy touch.


**Behind the toilet.** Everyone scrubs the bowl and the seat, but does anyone take the time to clean the back of the base and the floor behind it? If not, you could be inviting mold and mildew. Use a stiff broom to sweep behind the toilet and then wipe it down with a disinfectant.

**Under the couch.** If you can, recruit someone to help you move the couch so you can vacuum under and behind it. If you're on your own, use a broom handle to fish out anything that's hiding under there and then reach your longest vacuum cleaner attachment underneath to pull away the dust.

**Around wires and cables.** That tangled mess behind the entertainment center or Mom's computer desk is a dust magnet. Unplug everything and clean the cords with a dry dusting cloth every couple of weeks. Use the same cloth to wipe down the computers and TVs while you're at it.

**Under the kitchen sink.** That's likely where your household's cleaning supplies reside—but it probably rarely gets cleaned. Take everything out, wipe the area down with a damp sponge and put everything back. ■





#### **Start Your Own Energy Audit**

**EVEN NEW HOMES** could benefit from an energy audit that helps identify ways to reduce energy use. Certified professionals can perform energy audits, but you can start on your own to find low-cost solutions that could save you money on your monthly electric bill.

First, ask yourself if your home feels drafty and cold in the winter or stuffy and hot in the summer. If it does, then the home probably has air leakage.

To track down where those leaks are, start with the usual suspects, like damaged seals around doors and windows. If you see daylight or feel air, then apply caulk and weatherstripping to keep outdoor air where it's supposed to be.

But don't forget spots you might not immediately think of, like recessed canister lights and electrical outlets. Outlet insulation kits can be purchased inexpensively, and you can fix up your canister lights with caulk around the edges.

Also, look where walls meet the ceiling: Cobwebs mean you've got drafts.

Next, peek into the attic and inspect the insulation. How much you need depends on your climate, but keep in mind that insulation won't do its job well if you don't have a proper air barrier working in tandem. That means all joints and cracks must be sealed between your living space and insulated space.

Inspect heating and cooling systems. Check filters and replace them as needed. Generally, you should change them about every three months, especially during periods of high

usage. If the unit is more than 15 years old, consider replacing the system with a newer, more energy-efficient unit. A new unit will greatly reduce energy consumption, especially if the existing equipment is in poor condition. Check ductwork for dirt streaks, especially near seams. These indicate air leaks, and they should be sealed with duct mastic. Insulate any ducts or pipes that travel through unheated spaces. An insulation R-value of 6 is the recommended minimum for ductwork.

The appliances and electronics you choose and how you use them affect your energy use and costs. Unplugging an item when it's not in use prevents it from using electricity needlessly. Purchasing a new, more efficient product may save money and energy in the long run. Utilize smart home energy management systems to monitor and control devices.

Finally, look to your light fixtures. LEDs are more efficient than traditional incandescent lightbulbs, and they've come a long way in light quality, design and affordability. An Energy Star-rated model is estimated to use only one-quarter of the electricity consumed by traditional bulbs, and they can last for 25 years or more. As with many new technologies, the upfront cost for an LED bulb is a bit more but well worth it for the energy savings.

#### Summer Efficiency Upgrades To Help You Save

**SPRING AND SUMMER ARE** opportune times for home upgrades and DIY projects. If you're planning to make improvements to your home, consider upgrades that promote better energy efficiency.

Here are a few projects that can help you save energy and money—and increase the comfort of your home.

Installing a smart thermostat is one of the simplest ways to manage home energy use and keep summer bills in check. Smart thermostats are easy to install and allow you to control your heating and cooling system from your phone. You can purchase an Energy Star-certified smart thermostat for as little as \$100, and it can save you 8% on annual heating and cooling costs—about \$50 per year. This upgrade will quickly pay for itself, and you'll gain insight into better ways to heat and cool your home.

Additional devices like smart LED bulbs also offer convenient control and help boost energy savings at home. With smart lighting, you can set a schedule for when and how your lights turn on and off. And the next time you head out to run errands and realize you left the lights on, you can simply turn them off with your phone. Smart lights come in various shapes, colors and brightness levels—and you can purchase bulbs for indoor or outdoor use. Schedule outdoor smart lights to illuminate your home at night and when you're out of town, for better security.

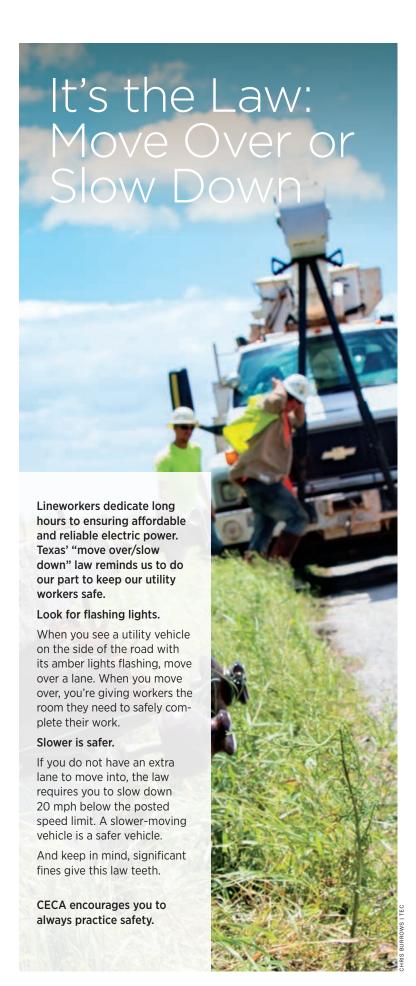
While it's not as exciting as incorporating smart technologies, sealing air leaks around your home is a simple, effective way to save energy and lower your bills. Applying new (or replacing old) weatherstripping around doors and windows can instantly make your home more comfortable and reduce energy waste. Applying caulk to gaps can also improve the seal of your home.

If your home feels too warm during summer or too chilly during winter even after you've sealed with weatherstripping and caulk, your home may need additional insulation, a more expensive efficiency upgrade. But shoring up insufficient insulation can reduce energy use and costs, so it might be an investment worth making. The cost of new insulation depends on various factors like materials, the size of your home and whether you use a contractor. Typically, the project costs can be recouped in a few years, and your home will immediately feel more comfortable.











VESELOVAELENA I ISTOCK.COM

#### No Dieter's Waffles

- 4 eggs
- 2 cups flour
- 1 teaspoon salt
- 1 teaspoon baking soda
- 1 teaspoon baking powder
- 2 cups buttermilk, divided use
- 1 cup (2 sticks) butter, melted
- **1.** In a large bowl, beat eggs slightly.
- **2.** In a separate bowl, sift together dry ingredients.
- 3. Add half of dry ingredients and 1 cup buttermilk to eggs and mix with a wire whisk. Follow with remaining dry ingredients and remaining buttermilk. Mix again.
- **4.** Add melted butter and mix until incorporated.
- 5. Drop by 1/3 cupfuls onto a waffle iron heated to a medium-high setting and coated with cooking spray.Reapply cooking spray after every 1–2 waffles cooked.

#### MAKES 7 WAFFLES

Find this and more delicious recipes online at TexasCoopPower.com.

# **CECA Offers Free Solar Power Analysis to Members**

**DID YOU KNOW** CECA offers a free solar power analysis for members interested in solar projects? This means that our team can help you understand every part of the solar installation process, from beginning to end. No matter where you are in your planning, CECA can work with you to ensure the best decision for your wallet and your property.

For example, if you're interested in putting a solar array on your property but aren't sure how to go about doing it, our representatives can answer your questions and provide technical and procedural information regarding a potential solar array installation. Before any solar array is installed and before interconnection can take place, there are agreements and safety concerns that must be addressed.

CECA can also provide firm estimates for the cost of an installed solar photovoltaic distributed generation system along with estimates of the system's energy output and the projected savings generated by the system. In general, the cost to install solar arrays has decreased significantly over the past several years as the industry has realized economies of scale in the purchase of the core system components—PV panels and inverters.

That said, the return on investment for these systems depends on the size, typical output and location of the system and the savings achieved by not purchasing energy from CECA. The co-op has developed a helpful tool that utilizes meter data and information specific to a member's account to calculate your particular return on any solar investment. CECA also recommends the National Renewable Energy Laboratory's PVWatts Calculator to members who are interested in learning more about the cost effectiveness of solar installations for their property.

Here are some key points to remember before you embark on a solar energy project.

- ▶ CECA requires an application process to be completed prior to interconnection with our system to ensure proper safety, liability and metering standards are met. Please contact us before you start your project to be sure your plans are compliant and that your project goes smoothly.
- ▶ Discuss your solar project plans with CECA staff for general information or to address specific needs. Solar can be a great energy efficiency tool, and we applaud our members who are working to conserve energy. Contact us at 1-800-915-2533 to learn more about how we can help. ■



## Questions about solar? Call us first.

As your **trusted energy adviser**, your co-op is here to help. Make us your first call for questions and information.

1-800-915-2533 ceca.coop





#### Comanche Electric Cooperative Association

our Touchstone Energy" Cooperative

#### **CONTACT US**

349 Industrial Blvd. Comanche, TX 76442 Toll-Free 1-800-915-2533 Web ceca.coop

#### General Manager

Alan Lesley

#### **Board of Directors**

Randy Denning, District 1 Pete McDougal, District 2 Ruby Solomon, District 3 Monty Carlisle, District 4 Troy Stewart, District 5 Loren Stroebel, District 6 Phil Taylor, District 7

#### **24/7**

#### Outage Hotline Number

CECA crews are available 24/7 in the event of a power quality issue.

**TOLL-FREE** 1-800-915-2533

#### **ABOUT CECA**

CECA operates in Brown, Callahan, Comanche, Eastland, Mills, Shackelford and Stephens counties.

#### OFFICE LOCATIONS

#### Headquarters

349 Industrial Blvd. Comanche, TX 76442 Monday–Friday,7:30 a.m.–4:30 p.m.

#### Early

1801 CR 338
Early, TX 76801
Monday, Wednesday and Friday, 7:30 a.m.–4:30
p.m. Closed from 1– 2 p.m.

#### Eastland

1311 W. Main St. Eastland, TX 76448 Tuesday and Thursday, 8 a.m.–4 p.m.

#### VISIT US ONLINE

ceca.coop





Check us out at TexasCoopPower.com/comanche



#### **Electrical Safety Month Quiz**

MAY IS NATIONAL Electrical Safety Month. Take this quiz from Electrical Safety Foundation International to find out how much you know about electrical safety in your home.

- 1. True or false? Using a corded phone during a lightning storm is safe.
- a. True
- b. False
- 2. Why do some power outlets have three holes?
- a. To provide more voltage
- **b.** The third prong is the "ground."
- c. To accommodate foreign appliances
- d. It keeps the plug from falling out.
- 3. When using a portable generator during a power outage, you should
- a. connect generators directly to the household wiring only when an appropriate transfer switch is installed to prevent backfeeding along power lines, which can pose a risk to utility lineworkers making repairs
- **b.** position the generator outside the house and away from doors, windows or vents that could allow carbon monoxide to enter the home
- **c.** make sure the generator is properly grounded
- **d.** plug it into a ground-fault circuit interrupter
- e. All of the above

- 4. The most common scenario for electric shocks while using power tools is
- a. the equipment coming into contact with water
- **b.** the equipment coming into contact with electrical wires
- c. the equipment malfunctioning
- **d.** exposure to bare wires by handling a cord with cracked or broken insulation
- 5. Smoke alarm batteries should be changed every:
- a. month
- b. six months
- c. year
- d. two years
- 6. You shouldn't swim near docks or marinas because:
- a. Boats may not see you and run you over.
- **b.** There could be lost fishing equipment like hooks or tangled line.
- c. The water might be electrified by docks or boats that leak electricity into the water.
- d. All of the above
- 7. In a study conducted by Temple University's Biokinetics Laboratory, what percentage of children 2–4 years old were able to remove the plastic outlet covers from sockets in less than 10 seconds?
- a. 25%
- **b.** 50%
- c. 75%
- **d.** 100%

- 8. Across the U.S., a fire department responds to a fire once every:
- a. 23 seconds
- b. 7 minutes
- c. 28 minutes
- d. 52 minutes
- 9. The proper way to safely move away from a downed power line is to \_\_\_\_\_ until you are 35 feet away.
- a. take small hops with your feet together
- **b.** skip so that only one foot is on the ground at a time
- c. crawl on all fours
- 10. True or false? You can be electrocuted using a tree trimmer near a power line even if you don't touch the wires.
- **a.** True **b.** False
- 11. True or false? Swallowing a button cell battery can be fatal.
- a. True b. False
- 12. Birds are able to perch on power lines without risk of injury because:
- **a.** The unique skin on the feet of birds protects them.
- b. Sitting on one wire does not provide a ground or connect a circuit, so the current doesn't leave the wire and continues on its path.
- **c.** Birds' bones are hollow, allowing the current to pass through them without harm.

Answers: (1) b; (2) b; (3) e; (4) b; (5) b (6) d; (7) d; (8) s; (10) s; (11) s; (12) b

# Tame the Humidity in Your Home

**CONDENSATION**, "FOG" or frost on your home's windows is a sure sign that they're too inefficient to keep cold air out in the winter and in during the summer.

Moisture in the air condenses when it touches a cold surface, causing the glass to "sweat" like a cold glass of iced tea on a hot day. Condensation can form on the glass and even pool on the windowsill. Like any excess moisture, it can eventually lead to mold and mildew and can damage your windows over time. Here are some options for keeping humidity at bay.

**Replace drafty, single-pane windows with double-pane versions** that are more energy efficient. If that's not an option right now, install storm windows to add an extra layer of glass.

**Install ventilating fans in every bathroom,** and turn them on before every shower. Let the fan run until the fog clears out of the bathroom but not any longer. Overuse of exhaust fans can send your home's comfy, airconditioned or heated air right out of the house.

**Use the hood fan over your stove when you cook.** Cooking sends moisture into the air—along with lingering odors. The fan will rid your home of those smells and humidity. Again, run the fan just long enough to clear the air. You also can put lids on pots and pans while cooking to tamp down steam.

**Vent your clothes dryer to the outside.** Check the duct for leaks, especially at the point where it's attached to the dryer, and for obstructions that can prevent hot dryer air from escaping to the outdoors.

**If you run humidifiers inside your home, don't overdo it.** It's possible to add too much moisture to indoor air.

**Fix any leaking pipes or drips.** The last thing you want to do when you're trying to reduce indoor humidity is add moisture. Leaking pipes and faucets do just that.

Use charcoal briquettes. Charcoal briquettes aren't just for grilling anymore. They actually make a pretty good dehumidification tool. We're not kidding—this actually works. All you have to do is take a few briquettes and place them in a receptacle—a basket or can will do. Charcoal is very absorbent and will draw moisture out of the air. You just have to replace it every two to three months—and make sure you don't use self-lighting charcoal. ■





#### 3 Is Better Than 2

TWO-PRONG OUTLETS are considered outdated and dangerous due to their lack of grounding. Grounding is how electricity is safely transferred in the case of an unstable current. If an electrical accident such as a short circuit occurs, the dangerous current travels through the ground wire instead of potentially shocking you.

Most new appliances and electronics come with three-prong plugs designed for three-prong outlets. If your older house is equipped only with two-prong receptacles, you're likely using adapters.

When installed properly, with the metal grounding prong attached with the screw at the center of the outlet plate, the adapters can ground your outlet. But it's not necessarily safe. A better solution is to hire a professional to replace your receptacles with three-prong models.

When you buy the replacement receptacles, choose models that include a ground-fault circuit interrupter. This will serve as a sort of "imitation" ground and can greatly eliminate the chance of an electric shock.

It's a good idea to use GFCI receptacles wherever you replace two-prong outlets in your house, but it's especially important in the kitchen, bathroom, laundry room and garage—anywhere that you use water and electricity in the same room.







🗰 Sign up now

TexasCoopPower.com/join













Advertise in *Texas Co-op Power* Marketplace Elaine Sproull (512) 486-6251 advertising@TexasCoopPower.com







REG \$299.98 Each When You Buy a Pai PLUS FREE SHIPPING **Limited Time Only!** 



How can a rechargeable hearing aid that fits inside your ear and costs only \$14999 be every bit as good as one that sells for \$2,400 or more?

The answer: Although tremendous strides have been made in Hearing Aid Technology, those cost reductions have not been passed on to you. Until now...

**The MDHearing™ NEO** uses the same kind of technology incorporated into hearing aids that cost thousands more at a small fraction of the price. Over 800,000 satisfied MDHearing customers agree: High-quality, digital, FDA-registered rechargeable hearing aids don't have to cost a fortune. **NEO** is a medical-grade, digital, rechargeable hearing aid offering sophistication and high performance; and works right out of the box with no time consuming "adjustment" appointments. You can contact a licensed hearing specialist conveniently online or by phone — even after your purchase at no cost. No other company provides such extensive support. Now that you know...why pay more?

PLUS... It fits inside your ear.

Everything you need in a hearing aid... **EXCEPT THE HIGH PRICE!** 

#### CHARGE AT NIGHT AND GO ALL DAY



#### 45-DAY RISK-FREE TRIAL!

If you are not completely satisfied with your hearing aids, return them within 45 days for a FULL REFUND! For the Lowest Price Call

www.TryMDNeo.com




Use Code **EZ77** and get **FREE** Shipping





Proudly designed in America and supported by US audiologists





# Redwater Christening

East Texas residents washed away their sins—and their town's original name

BY W.F. STRONG

GO EAST OF DALLAS on Interstate 30 past Sulphur Springs until you reach U.S. Route 67. Take that east and before you reach Texarkana, you'll arrive in a little town of about 1,000 named Ingersoll. Well, it was called Ingersoll.

The name was unofficially changed to Redwater about 10 years after its 1875 founding-a change that was made official by the post office almost a decade after that.

Founders of the town admired Robert Green Ingersoll and decided to name their town after him. You may have never heard of Ingersoll, but that's only

because you didn't live in the late 1800s in America.

Back then, Ingersoll was one of the most famous people in the nation. He was friends with presidents and Mark Twain. He was a giant among politicians of the day, and any Republican who wanted to succeed at the national level needed and lusted after Ingersoll's endorsement—and his oratorical talents.

Had he wanted to, he would have made a formidable candidate for the presidency himself, except for the little problem of his nickname: the Great Agnostic.

Despite Ingersoll's reputation as a free-

ICP Listen as W.F. Strong narrates this story on our website.



thinker and anti-religious zealot, he was widely liked.

His central creed was this: "Happiness is the only good. The place to be happy is here. The time to be happy is now. The way to be happy is to make others so."

Ingersoll, a devoted reader of Shakespeare and, ironically, the Bible, was known as the most brilliant wordsmith of his age. He mesmerized audiences with his genius for creating poetic oratory. His voice was captivating in tone, and his articulation was flawless.

Ingersoll was ahead of his time. The New York native who served as the 16th attorney general of Illinois after commanding a Union cavalry regiment in the Civil War was an outspoken abolitionist and supported voting rights for Black people and women.

But Ingersoll's fame died with him, in 1899. It seemed he would be confined to the century that had defined him.

Even in Texas. A revival meeting was held in the early 1890s in the East Texas town that was named for Ingersoll, and it was a mighty successful one.

That week 110 people were baptized, or "born again," in the community. It suddenly became thoroughly devout and could not suffer the indignities of living under the name of a famous agnostic. So they agreed to rename the town Redwater, after a well that had recently been dug there was found to yield red water. Perhaps they also saw some religious significance in the name. In the Old Testament's telling, God parted the Red Sea to save Moses and the Israelites.

That's how Ingersoll became Redwater and one more reason that the man himself became, as The Washington Post called him in 2012, "the most famous American you never heard of."

# **Berries**

Make a grand entrance with your favorite diminutive delights

BY MEGAN MYERS, FOOD EDITOR

Berries have long been my favorite kind of fruit. Not only are they wonderful eaten out of hand, these versatile little gems shine in recipes of all kinds. For these cornmeal pancakes, blueberries are combined with jalapeño for a tart, sweet, slightly spicy topping.



# Cornmeal Pancakes With Blueberry Jalapeño Sauce

**PANCAKES** 

1 cup self-rising flour

1 cup cornmeal

2 tablespoons sugar

1/2 teaspoon baking powder

1 cup buttermilk

2 eggs

4 tablespoons (½ stick) butter, melted, plus more for the pan

SAUCE

11/2 cups blueberries

2 tablespoons sugar

1 jalapeño, seeded and diced

1 tablespoon lemon juice

- **1.** PANCAKES In a large bowl, stir together flour, cornmeal, sugar and baking powder. Whisk in buttermilk and eggs until smooth. Let batter rest while you make the sauce.
- 2. SAUCE In a small saucepan, combine blueberries, sugar, jalapeño and lemon juice and stir well. Set over medium heat and cook 5 minutes, stirring occasionally and mashing blueberries with the back of a spoon. Turn heat to low and let simmer while you cook the pancakes.
- **3.** Warm a nonstick skillet over medium heat. Add a small amount of butter to the pan and swirl to coat.
- **4.** Stir the 4 tablespoons melted butter into the batter. Scoop 1/4 cup of batter and pour into the prepared pan, repeating as allowed for pan size.
- **5.** Cook pancakes until edges are dry and bubbles appear (1–2 minutes), then flip and cook an additional 2 minutes. Remove to a plate and repeat until all the batter is used. Serve immediately with warm sauce.

#### MAKES 1 DOZEN PANCAKES

Follow along with Megan Myers and her adventures in the kitchen at stetted.com, where she features a recipe for Raspberry White Chocolate Cookies.



# Strawberry Burfee

PEDERNALES EC

This burfee, an Indian dessert similar to fudge—also spelled burfi, barfi, barfee or borfi—is a wonderfully easy treat. Top it with coconut, sprinkles or chopped nuts for festive flair.

1 cup strawberries
1 cup almond flour
1 cup brown sugar
½ cup desiccated coconut
1 tablespoon butter

**COOK'S TIP** Desiccated coconut can be made by pulsing shredded coconut in a food processor until finely chopped.

- **1.** Wash, trim and purée strawberries until smooth. Set aside.
- **2.** In a nonstick pan over low to medium heat, roast almond flour for 5 minutes or until it is lightly browned and aromatic. Pour into a bowl and set aside.
- **3.** Return the pan to the heat and add strawberry purée and brown sugar. Cover and cook 2–3 minutes on low to medium heat.
- **4.** Once the berry and sugar mixture is bubbling, remove lid and stir in almond flour and coconut. Mix well, then stir in butter. Cook on low, stirring constantly, until mixture comes together into a dough, about 5–6 minutes. It will be somewhat sticky, with excess moisture cooked off.
- **5.** Let the mixture cool slightly and then spread onto greased parchment or into a buttered square pan, using a spatula to shape into ½-inch thickness. Let cool completely and slice into squares or diamonds to serve.

SERVES 8-10

MORE RECIPES >

\$500 WINNER

# Berry Burst Pavlova JUANITA GUERRA MAGIC VALLEY EC



Pavlovas are always impressive on the table, especially when layered with a creamy filling and fresh fruit. Make sure not to open the oven during baking and cooling so the pavlova dries fully.

SERVES 12



PAVLOVA

1/4 cup fresh or frozen
berries of choice

3/4 cup egg whites at room

44 cup egg whites at room temperature (about 6 eggs)

- 1 cup superfine sugar1 tablespoon cornstarch
- 11/2 teaspoons cream of
- 1/2 teaspoon lemon or almond extract (optional)

FILLING

1/4 cup fresh or frozen berries of choice 8 ounces cream cheese, softened 1 can sweetened condensed milk (14 ounces)

¼ cup lemon juice½ teaspoon lemon or orange extract1 pound mixed fresh berries

- **1.** PAVLOVA Preheat oven to 240 degrees. Draw an 8-inch circle on a sheet of parchment and set aside.
- **2.** Microwave berries for 1 minute, smash with a fork and drain off any excess liquid. Set aside.
- 3. In a large bowl, whisk egg whites using an electric mixer on low until soft peaks form, 5–6 minutes. Continue to whisk, adding sugar 1 tablespoon at a time, waiting 15 seconds between each addition. Once all the sugar is added, increase mixer speed to high and whisk meringue to stiff peaks and until mixture is smooth. Sift in cornstarch and cream of tartar, add extract (if using), and whisk to incorporate.
- **4.** Drop the heated berries into five areas on top of the mixture and fold in lightly with a spatula to create swirls.
- **5.** Place a small amount of meringue onto each corner of a baking sheet and set the parchment, pencil side down, on top of it, sticking the corners down. Scoop the meringue onto the parchment, using the spatula to spread and fill the circle shape evenly. Bake 1½ hours, then turn oven off and let the meringue cool with the door closed for at least 2 hours.
- **6.** FILLING Microwave berries 1 minute, smash with a fork and drain off any excess liquid. Set aside.
- 7. In a medium bowl, beat the cream cheese until fluffy. In another bowl, mix together the condensed milk, lemon juice and extract until smooth. Add to the cream cheese and whip until smooth and fluffy. Drop the heated berries into five areas on top and fold in lightly to make swirls.
- **8.** To assemble, carefully transfer the cooled pavlova to a serving plate. Spread the filling into the middle and top with fresh berries.



**BEANS** DUE MAY 10 Submit your most delicious bean dishes, and we'll award \$500 for the winning recipe.



#### Raspberry Bread Pudding

JANELLE NIX NUECES EC

Excellent for breakfast or dessert, this bread pudding is bursting with tart raspberries. It's topped with a creamy vanilla sauce, which Nix's mother has been making for decades.

BREAD PUDDING

1 loaf French bread

3 eggs

2½ cups half-and-half

1 cup sugar, divided use, plus 2 tablespoons

½ cup brown sugar

2 teaspoons vanilla extract

½ teaspoon salt

2½ cups fresh raspberries

¼ cup water

Zest of 1 small orange

Butter for the pan

VANILLA SAUCE

½ cup sugar

2 tablespoons cornstarch

Dash of salt



1½ cups half-and-half1 teaspoon vanilla extract2 tablespoons (¼ stick) butter

- **1.** BREAD PUDDING Preheat oven to 350 degrees. Slice bread into ½-inch cubes to yield 5 cups of cubes and spread onto a baking sheet. Bake 7–10 minutes, until dry. Set aside.
- 2. In a large bowl, whisk together eggs, half-and-half, ½ cup sugar, brown sugar, vanilla and salt. Fold in the toasted bread, coating evenly. Let soak for 30 minutes.

- 3. Place the raspberries in a bowl. In a small saucepan over medium heat, combine water, orange zest and ½ cup sugar, stirring to dissolve sugar. Cool syrup slightly, then pour over raspberries and stir to coat.
- **4.** Lightly coat a 9-inch square baking pan with butter. Pour 3/4 of the bread mixture into the pan, then spoon raspberries and syrup over the top. Add remaining bread mixture, then sprinkle on 2 tablespoons sugar. Bake 50–60 minutes, until center is set.
- **5.** VANILLA SAUCE While the bread pudding is baking, make the sauce. In a small saucepan, whisk together sugar, cornstarch and salt. Whisk in half-and-half, then set over medium heat. Cook, stirring constantly, until mixture thickens and coats the back of a spoon, about 10–15 minutes. Remove from heat and whisk in vanilla and butter until blended and smooth. Serve on top of the bread pudding.

SERVES 8



### **Fredericksburg**

**Getaway Contest** 

Enter online for a chance to win a two-night getaway in Fredericksburg, including midweek lodging for two, dining and things to do.

Enter Today



TexasCoopPower.com/contests

# WANTED: DEMO HOMESITES FOR 2023 SEASON



Display one of our beautiful Kayak maintenance-free pools and save \$\$\$!

CALL NOW to qualify for this limited opportunity!

1-800-794-6839

www.swimtexsun.com











- Save Money: \$1000-\$4000 Instant Rebate
- Financing Available/Pre-Approvals
- We Consider Anything Of Value On Trade

# **SWIM TEXSUN**

**STAYcation In Your Own Backyard!** 

AMERICA'S BEST BUILT POOL—WE GUARANTEE IT!

If within 30 days after your purchase of an Award Winning Kayak Pool, you find another brand name pool with all of Kayak's features and benefits, we'll refund 100% of your purchase price, plus we'll give you the Kayak Pool **ABSOLUTELY FREE!** 



#### **Underwater Wonderland**

At Mammoth Lake Texas, it's what's inside that counts

BY CHET GARNER

I WAS WALKING like an awkward, eager duck with all my gear shaking like heavy tail feathers behind me. Mammoth Lake Texas attracts divers from all over the country, and I understood why as soon as I submerged myself into its strange underwater menagerie.

You can use your fingers to count the number of inland scuba diving destinations in Texas. Some offer a natural glimpse of spring-fed pools (like San Solomon Springs at Balmorhea State Park), and others offer swims through sunken objects. Mammoth Lake in Clute mixes the natural and artificial to create an underwater amusement park.

Below the depths of this 65-acre lake lie more than 150 objects ranging from small sculptures to the entire fuselage of a C-130 cargo plane. With a reservation and a current dive license, visitors can rent gear and embark on the most unusual underwater scavenger hunt in the state—in the largest and deepest dedicated scuba lake in Texas. Most attractions are in 35–40 feet of water, but a deeper hole reaches down to 75 feet.

I was joined by a knowledgeable divemaster, Alex Amaro, who took us on an epic expedition through a World War II submarine and a fighter jet. There's even a life-size sculpture of a Columbian mammoth marking the spot where fossils were found when this was just a sand pit. My favorite stops were the decommissioned rides from Six Flags AstroWorld, which owner Jason Burleson bought and submerged.

All around us were bass, perch and turtles that seemed to be enjoying the sunken treasures as much as I was. Unfortunately we didn't get a glimpse of the 7-foot paddlefish that call the lake home—just another reason to come back. 

•

ABOVE Instructor Alex Amaro, giving the diving OK sign, with Chet and Todd White, producer of *The Daytripper*.

Follow along as Chet goes sightseeing underwater. See the video on our website and check out all his Texplorations on The Daytripper on PBS.



#### Know Before You Go

Call ahead or check an event's website for scheduling details.

#### MAY

 $\bigcirc$  /

Ennis Cinco de Mayo, (972) 878-4748, visitennistexas.com

09

Amarillo [9–10] Fiddler on the Roof, (806) 378-3096, amarillociviccenter.com

11

South Padre Island [11–13] Shallow Sport Owners Tournament, (956) 233-9489, shallowsporttournament.com

Abilene [11–14] Western Heritage Classic, (325) 677-4376, westernheritageclassic.com

12

Johnson City Movies at the Memorial, (830) 868-7111, johnsoncitytx.org

Saint Jo Sporting Clay Event, (817) 296-3104, saintjosportingclay.com

Boerne [12–13] Handmade Market, boernehandmademarket.com

Coolidge [12–13] Mesquite Tree Festival, (254) 203-6198, facebook.com/ mesquitetreefestival

Lindale [12–13] Piney Woods Wine Festival, (903) 881-5103, visitlindale.com

McKinney [12–13] Y'all Had To Be Here Live, (214) 769-0645, thecomedyarena.com

Ingram [12–June 23] Of the Earth: Metal and Wood, (830) 367-5121, hcaf.com 13

Brenham T. Graham Brown, (979) 337-7240, thebarnhillcenter.com

Brownwood Lake Brownwood Bash, (325) 784-5223, tpwd.texas.gov

Fort Davis Mile-High Mountains Fest, (432) 426-3337, tpwd.texas.gov

Fredericksburg Cherry Mountain School Open House, (830) 685-3321, historicschools.org

Mesquite Historic Mesquite Inc. Preservation Month Open House and Porch Party, (972) 216-6468, cityofmesquite.com

**Texarkana Dragon Boat Festival**, (903) 798-3211, texarkanadragonboat.com

The Woodlands Buzzfest, (281) 364-3010, woodlandscenter.org

Victoria Mother's Day Brunch, (361) 573-3734, goldencrescentcasa.org

18

Corsicana Yesterday & Today: The Beatles Experience, (903) 874-7792, corsicanapalace.com

Giddings [18–20] Lee County Fair, leecountyfairtx.com

19

Grapevine [19–21] Main Street Fest, (817) 410-3185, grapevinetexasusa.com

Plano [19–21] Texas Mineral and Fossil Show, (972) 941-5840, planoeventcenter.org

MORE EVENTS >

#### **W** Submit Your Event

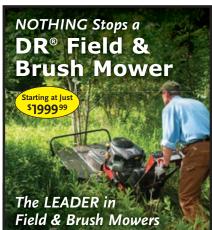
We pick events for the magazine directly from TexasCoopPower.com. Submit your August event by June 1, and it just might be featured in this calendar.



www.KerrvilleTXArts.com • 830-792-3535







- Up to 2X THE POWER of the competition
- CUT 3" THICK BRUSH & tall field grass with ease
- WIDEST SELECTION of deck sizes and features
- GO-ANYWHERE power steering and hydrostatic drive options

**DRfieldbrush.com** 



FREE Catalog! Call Toll-Free 877-201-5850







#### Pick of the Month

#### Cinco de Mayo Celebration

Cleburne, May 7 (817) 645-2455 cleburnechamber.com

This festive celebration will feature vendors and Mexican dishes, plus ballet folklorico, dancing horses, live music, a custom car show, kids' zone and luchadores from Advanced Pro Wrestling.

MAY EVENTS CONTINUED

Richardson [19-21] Wildflower Arts and Music Festival. wildflowerfestival.com

College Station Troubadour Festival. troubadourfestival.com

> **Hico Texas Steak Cook**off, (254) 485-4984, texassteakcookoff.com

La Grange Pat Byrne, (979) 968-9944, thebugleboy.org

Jefferson [20-21] Train Show, (903) 665-3733, visitjeffersontexas.com

Fredericksburg The Moanin' Frogs, fredericksburgmusicclub.com

Grapeland [25-27] Memorial Day Gospel Bluegrass Festival, (936) 687-2594, salmonlakeresort.com

> Kerrville [25-June 11] Folk Festival, (830) 257-3600, kerrvillefolkfestival.org

McKinney [26-27] Erica Rhodes, (214) 769-0645, thecomedyarena.com

Bandera [26-28] Memorial Day Weekend Stampede, banderaprorodeo.org

Fredericksburg [26-28] Crawfish Festival, fbqcrawfishfestival.com

Kerrville [26-28] Texas Masters of Fine Art and Craft Invitational Exhibition, (469) 223-4162, texasmasters.com

**Brenham Gunhild** Carling, (979) 337-7240, thebarnhillcenter.com

> New Braunfels [27-28] Randall King, (830) 606-1281, gruenehall.com

Lewisville Fiesta Charra, (972) 219-3401, visitlewisville.com

> Navasota [31-June 10] Grimes County Fair, grimescountyfair.com

JUNE

Fredericksburg [1-4] Hill Country Film Festival, (866) 224-7714, hillcountryff.com

Hillsboro [2-3] Bond's Alley Art Festival, (254) 582-5499, hillsboromainstreet.org

Fredericksburg Car Fest, (830) 456-2735, fredericksburgcarfest.com

> The Colony Take on the Heat Triathlon, (214) 370-9010,

visitthecolonytx.com

# Taking Flight

Texas, where dreams take wing and the spirited soar! Whether it's to fly the friendly skies or capture the beauty of local wildlife, Texans love being outdoors. With a taxi down the runway and clear skies ahead, it's time to take off into the wild blue yonder.

#### CURATED BY GRACE FULTZ



#### 1 LARRY ALFORD PEDERNALES EC

A great blue heron takes flight at Cypress Falls in Wimberley.

#### 2 CRYSTAL MARTIN FARMERS EC

Blue Angels soar over Pensacola Beach, Florida.

#### 3 FAIN ZIMMERMAN VICTORIA EC

A female ruby-throated hummingbird and thistle plant.

#### 4 RACHEL SPENCER CENTRAL TEXAS EC

"The turkeys here on the ranch are very busy in the fall. On this day they were flying across one of our creeks to find more food."







#### **Upcoming Contests**

DUE MAY 10 Night Sky
DUE JUN 10 Helping Out

DUE JUL 10 Golden Hour

Enter online at TexasCoopPower.com/contests.

See Focus on Texas on our website for more Taking Flight photos from readers.



Try your hand at working through the maze to reach the dewberries.
See the solution online.

sharp thorns, so I wear thick leather gloves. However, you cannot pick delicate berries with rigid gloved hands, so I cut off the glove tips of my thumb and index finger on my right hand.

Since I'll be kneeling or lying in the pasture, I also wear thick long-sleeved shirts and heavy long pants, which are quite uncomfortable in the May heat and humidity.

I've discovered that these berry vines love the same environment as poison ivy, and often the two plants intermingle. Since I'm focused on berries, I sometimes miss the signature three leaves of poison ivy until I am neck deep. Thus, I keep a trash bag in my supplies so I can change out of and isolate exposed clothes.

Another hazard lurking in the berry patch is the diamondback rattlesnake. The warm spring days are a holiday for them, and a step in any direction is a leap of faith. So before plopping down in the bushes, I probe with a walking stick and listen for the warning rattle.

I have been chased from a berry patch by wild hogs more than once. That's why I keep a pistol on me, though I've never had to use it.

If it's been a wet spring, you can expect good berries but also lots of mosquitoes. Ticks and chiggers are also common pests, so I apply a high-grade bug repellant. I am fair skinned, too, so I wear a large hat and sunscreen to guard against the sun.

I often wonder why no one in my family enjoys the berry picking as much as I do. Oh, they eat them, but they have quit coming with me on the harvest adventure. Once I even offered to get my 15-year-old son out of school early to tag along with me, but he said he had homework. Odd for a Friday.

# **Crawling With Trouble**

Harvesting wild dewberries takes patience, will—and an armory

BY SHANE TORNO
ILLUSTRATION BY
CHANELLE NIBBELINK

brush country of South Texas, and as a child I would pick them with my grand-parents. Most of what we picked we ate immediately, but often we would collect enough for my grandmother to bake a cobbler that she served warm, topped with vanilla ice cream—South Texas springtime perfection.

Over the years, I have found very few locations where wild dewberries grow, and they tend to be hard to access. When I do find berries to pick, I am careful to outfit myself properly.

Usually I pick them as they trail along the ground or climb among taller pasture weeds. I have to get on my hands and knees, sometimes even lying on the ground to pick them. Mind you, dewberry vines are covered in thousands of short,

38 TEXAS CO-OP POWER MAY 2023 TEXASCOOPPOWER.COM

# Protection and Style all with One Roof.

# **MUELLER METAL ROOFING**



Beauty, strength, and durability are what you get with a Mueller metal roof. Select from over 30 designer colors and various panel styles to complement your home. Protection and curb appeal from a company you can trust.

Learn more at: Muellerinc.com 877-2-MUELLER (877-268-3553)





# Save A Bundle On TV And Internet!





#### **3-Year TV Price** Guarantee

Only DISH Offers a 3-Year TV Price Guarantee with just a 2-Year Commitment!



PBS



**Newsmaxtv** 





# It's All Included for \$79.99!

- 190 Channels With Locals
- Live, Recorded And Streaming TV All On Your DVR



- Free Professional Installation
- A Reliable Signal, Now Backed By Our Reliability Guarantee

#### IT'S FINALLY HERE! Reliable 5 HOME INTERNET

- No Data Limits
- No Contract
- No Upfront Cost
- No Equipment Fees
- No Installation
- Lifetime Price Lock

Includes All **Taxes and Fees!** month for Internet

TV service not required for Internet. Speeds and prices vary by provider. Call for details or visit godish.com/internet.

# Live TV + Streaming in One Place!

FREE Streaming on 5 Devices with DISH Anywhere App



Smart Remote w/ Voice and Google Assistant





Seamless Integration with DISH



iSe Habla Español!

godish.com/priceguarantee Q



1-866-290-71



Offer for new and qualifying former customers only. Important Terms and Conditions: Requires credit qualification and 2-year commitment. Upfront activation and/or receiver upgrade fees may apply based on credit qualification. Offer ends 7/12/23. Offer requires 2-year commitment: Early termination fee of \$20/mo. remaining applies if you cancel early. Included in 3-year price guarantee at \$79.99 advertised price: America's Top 120 programming package, local channels, HD service fees, and Hopper Duo Smart DVR for 1 TV. Included in 3-year price guarantee for additional cost: Programming package upgrades (594.99 for AT1204, 599.99 for AT2105), monthly fees for upgraded or additional receivers (55-57 per additional TV, receivers with additional functionality may be \$10-\$15). NOT included in 3-year price guarantee or advertised price (and subject to change): Taxes & surcharges, add-on programming (including premium channels), DISH Protect, and transactional fees. Premium Channels 3 Mos. Free: After 3 mos., you will be billed \$20/mo. for Showtime, and DISH Movie Pack unless you call or go online to cancel. Remote: The DISH Voice Remote with Google Assistant requires internet-connected Hopper, Joey or Wally device. Customer must press Voice Remote button to activate feature. Other: All packages, programming, features, and functionality and all prices and fees not included in price guarantee are subject to change without notice. After 6 mos., if selected, you will be billed \$10.99 mon. for DISH Protect Silver unless you call to cancel. After 3 years, then-current everyday prices for all services apply. For business customers, additional monthly fees may apply. Free standard professional installation only. Reliability Guarantee: limited time offer, subject to change. Available only to new or returning former customers. Guarantee covers signal loss outages due to normal weather and/or technical issues. Does not cover signal loss outages due to normal weather and/or technical issues. Does not cover signal reliability based